

May 2020

The challenges of data on the financing response to Covid-19

Discussion paper

Contents

Introduction	. 3
The challenge of tracking funding to Covid-19	.4
Understanding resource flows to Covid-19	. 6
Data sources on resource flows to Covid-19	. 9
Financial Tracking Service	. 9
International Aid Transparency Index	11
International Monetary Fund and World Bank	12
Devex1	14
Our plans for further work on financing to Covid-191	15
Notes	16

Introduction

The speed with which the Covid-19 pandemic is spreading through the world appears, broadly speaking, to be proportional to the wealth of nations. Projections made by the London School of Hygiene and Tropical Medicine¹ suggest that in low-income countries, cases could peak up to six months after the virus gains a foothold. This gives these countries more time to be better prepared, and for the global community to learn how best to target its support.

The global financial response has been unprecedented. Huge volumes of resources are being pledged, committed and mobilised from diverse organisations through diverse funding instruments; however, getting an accurate and comprehensive understanding of the extent and detail of the response is difficult. Data on these activities is collected by a range of systems with various purposes and different ways of describing financial flows that may act over different timeframes.

Comparing or combining data from different sources is hard without a joined-up approach to connect the pieces in a coherent whole. How much is being raised? When is this actually being disbursed? Are the funds new or repurposed? Where is it going and for what purpose? How long is it taking to get there? And, how do these funding decisions relate to and impact on the resourcing of responses to other, non-Covid-19 humanitarian and development needs, both now and in the coming months?

Equally challenging are attempts to understand the needs and vulnerabilities of those countries (and the people within those countries) that are likely to struggle the most in dealing with the pandemic as well as their existing humanitarian and developmental challenges. Does the evidence exist to ensure that resources – for the Covid-19 response and for other needs – will go to where they are needed most in the most appropriate form?

Without a more complete picture, it is not possible for national governments or international organisations to make well-informed decisions in relation to resource mobilisation, or for others to scrutinise their actions.

Development Initiatives (DI), together with the <u>Centre for Disaster Protection</u> (CDP), is working to unravel the complexity of resource flows in relation to the needs that they are intended to serve. We have created this series, which aims to better understand the data everyone can access, to identify what is missing, and to try and join the data up to create a more coherent picture in a language that is accessible to all. In this first contribution we take a look at some of the key information systems tracking the global financial response.

Over the next few months, our analysts will piece together and explain a more complete picture of global financing; they will also develop a common approach to matching national vulnerabilities and needs to both international and domestic resources. We will share our learnings, observations and unanswered questions in a series of publications and visualisations.

The challenge of tracking funding to Covid-19

Figure 1 shows the value of Covid-19-related commitments and expenditures for two institutions – the UK government and the World Bank – as currently² reflected on their own websites and in three information systems: the UN Office for the Coordination of Humanitarian Affairs (OCHA) Financial Tracking Service (FTS), the International Aid Transparency Initiative (IATI) d-portal platform, and Devex's platform of funding opportunities. As we explain, there are a number of reasons for these discrepancies including the purpose and scope of these different platforms and tools (for example, FTS aims to curate and publish data on humanitarian funding, whereas IATI provides data on both development and humanitarian activities). However, it illustrates the challenge for anyone trying to make sense of global financing.



Figure 1: Reported Covid-19-related commitments and expenditures by the UK and the World Bank

Source: Development Initiatives based on data downloaded from FTS, d-portal, Devex and the UK's Department for International Development websites on 19 May 2020, and from the World Bank website on 11 May 2020.

Notes: FTS: Financial Tracking Service; IATI: International Aid Transparency Initiative.

Making proper sense of this data – reconciling and disentangling the different forms and types of financial flows captured in these publicly accessible platforms and data standards – requires specialist analyst skills. Policy-makers, as well as those wanting to hold them to account, are faced with an unenviable task of deciding who to believe or what values to use. Indeed, the response to the pandemic has thrown into relief the silos within the international system, and the challenges of tracking, financing and programming across humanitarian and development responses.

Understanding resource flows to Covid-19

In all areas of financial activity – whether domestic, national or global – the range of available instruments can be confusing. The world of humanitarian and development financing is no different. How funds travel from source to final recipient, in what form, through which intermediaries and under what conditions is a complex process. Table 1 and Table 2 provide simple overviews and summaries of flows. These are a starting point for a conceptual framework and include flows with existing evidence on their direct relevance to the Covid-19 response. Given the fast-changing nature of the pandemic and the response, more financial flows will likely emerge or become directly relevant over time. This framework will therefore remain a work in progress as our research on resources directed to the pandemic response develops.

To pull together data from different sources on both local needs and global resources we need to develop clear taxonomies that define and categorise flows, responses and needs. In one sense it is possible to say that all socioeconomic vulnerabilities and all humanitarian and development resource flows are, in one way or another, related to the pandemic. This is not particularly helpful.

Table 1: An overview of the sources and groupings comprising financing flows to Covid-19

	Grouping	Flow type to Covid-19					
Sources		Concessional loans and other instruments	Grants	Debt relief	Non- concessional loans	Foreign direct investment	Philanthropic giving
Private	Commercial					\checkmark	
Thvate	Private giving						\checkmark
Public: bilateral	Official humanitarian assistance	\checkmark	\checkmark				
	Official development assistance	\checkmark	\checkmark	\checkmark			
	Other official flows				\checkmark		
	South–South cooperation	\checkmark	\checkmark	\checkmark	\checkmark		
Public: multilateral	Humanitarian assistance	\checkmark	\checkmark				
	Development assistance	\checkmark	\checkmark	\checkmark	\checkmark		

Source: Development Initiatives

Table 2: A description of the financing flows to Covid-19

Flow	Description	Relevance to Covid-19 response	Main stakeholders	
Concessional Ioans	Loans with interest below market rates, longer repayment periods or a delay before repayment has to begin.	Liquidity boost, primarily for governments to bolster health systems and social protection, and to mitigate economic consequences of the pandemic.	Multilateral development banks Development finance institutions	
Grants	Non-repayable funds, usually provided by government or multilateral donors, with the purpose of achieving humanitarian or development outcomes. Primary financial support to the humanitarian response also used to bolster health systems and social protect recipient countries, and to mitigate economic consequ of the pandemic.		Governments Multilateral development banks	
Debt relief	Any form of debt reorganisation that relieves the overall burden of repayable debt – for example, reducing interest rates on loans, extending the repayment schedule or writing-off a portion of outstanding interest payments.		Governments International Monetary Fund	
Non- concessional Ioans	Loans provided with interest at market rates.	Liquidity boost, primarily for governments to bolster health systems and social protection, and to mitigate economic consequences of the pandemic.	Multilateral development banks Development finance institutions	
Foreign direct investment	Private direct investment in business abroad	Private investments in vaccine development and distribution	Private investors globally	
Philanthropic giving	Donations from private individuals or grants from private foundations/companies	Funding vaccine development and distribution; contributing to the humanitarian response	Private individuals, foundations and companies	

Source: Development Initiatives

Data sources on resource flows to Covid-19

What are the major sources of publicly available data on financial flows to the Covid-19 response? What part of the response picture do they currently show us? And, what are the challenges in making sense of the data they provide and reconciling this to make sense of the bigger picture? We outline four key data sources.

Financial Tracking Service

The Financial Tracking Service (FTS) is one of the information services provided by the UN Office for the Coordination of Humanitarian Affairs (OCHA) to collect, curate and publish data on humanitarian funding. It is used by humanitarian stakeholders, donors and implementers alike to trace funding flows and thereby identify gaps in the global humanitarian response. Its primary focus is to track whether funding meets the requirements set out by UN OCHA-coordinated humanitarian response plans (HRPs), though it captures funding flows outside of those plans to provide a more holistic picture of humanitarian funding.

A large number of government donors, UN agencies and NGOs report funding received or provided to the platform (by submission of Excel documents, an online reporting form, or via ingestion of funding data from the <u>European Emergency Disaster Response</u> <u>Information System</u>). The reporting process is obligatory for implementing agencies participating in HRPs and otherwise voluntary. Data is updated in real time.

Funding flows can be recorded as pledges, commitments or paid contributions. The <u>FTS</u> <u>defines</u> commitments as legally binding funding obligations. Both commitments and paid contributions are counted towards the funding process against HRPs; FTS seeks to avoid double counting between the two through its data-curation process. Grants (either financial or in-kind) are the only type of funding flow that is captured. The FTS captures a range of flow characteristics that are specific to its source, to the flow itself and to its destination. These include, for instance, location, sector or emergency to be addressed.

FTS tracks funding progress against the Global Humanitarian Response Plan (GHRP) to Covid-19, <u>launched</u> on 25 March and <u>updated</u> on 6 May 2020. According to the most recent update, requirements for the humanitarian response set by the organisations participating amount to US\$6.7 billion. Figure 2 shows that <u>funding to the GHRP</u> is at US\$1.0 billion (about 15%) of the requirements.

FTS also tracks <u>wider humanitarian funding</u> (outside of the GHRP and intersectoral country plans) that is also responding to the Covid-19 pandemic. This shows US\$640

million in addition to the funding under Covid-19-specific response plans, bringing the total humanitarian funding on FTS to respond to Covid-19 to US\$1.6 billion (Figure 2 and Figure 3).

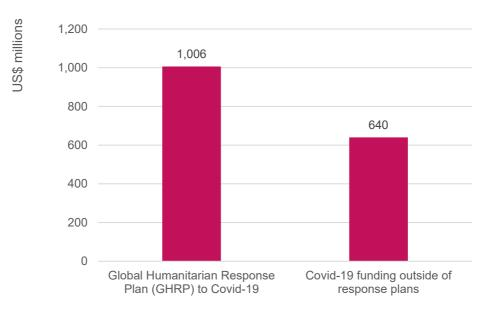


Figure 2: Covid-19 financing reported to FTS by instrument

Source: Development Initiatives based on data downloaded from FTS on 19 May 2020.

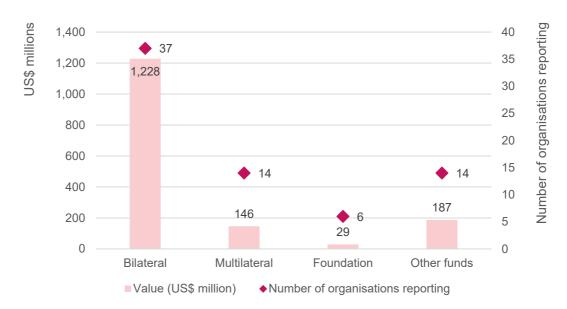


Figure 3: Covid-19 financing reported to FTS by source by organisation type

Source: Development Initiatives based on data downloaded from FTS on 19 May 2020. Note: 'Other funds' includes contributions from country response funds and other pooled funds.

International Aid Transparency Index

The International Aid Transparency Initiative (IATI) maintains an activity-based publishing standard for tracking both development and humanitarian activities. As of 19 May 2020, 28 of its 700 active publishers had adopted its guidelines for flagging activities as being Covid-19 related, and there were 642 activities with a commitment value of over US\$4.6 billion.³ This number is increasing on a daily basis as more publishers implement the guidelines.

Data published through IATI represents activities at every step along the aid delivery chain. While this provides timely and detailed information from both funding and implementing agencies, the same activity is often reported by more than one participating organisation, and care needs to be taken to avoid double counting when attempting global aggregates.⁴

Work is underway to try and align FTS and IATI data, with an ongoing pilot project that seeks to enable the automatic ingestion of IATI data to the FTS platform from five donor and implementing agencies. However, substantial challenges remain. In addition, the Grand Bargain Transparency workstream has developed a prototype visualisation to show the humanitarian and development response to Covid-19, based on FTS and IATI data. Following initial consultations, an updated version of the prototype visualisation will be made public in early June, and interest canvassed among stakeholders on taking the prototype to scale.



Figure 4: Covid-19 financing reporting to IATI

Source: Development Initiatives based on data downloaded from d-portal.org on 19 May 2020.

International Monetary Fund and World Bank

The International Monetary Fund and World Bank both publish data on their financing to the Covid-19 response on their respective websites. As of 11 May 2020, over US\$25 billion in loans have been committed by Bretton-Woods financing (IMF and World Bank) in response to Covid-19. These loans cover 86 countries, with the majority in sub-Saharan Africa.

Figure 5 shows that <u>IMF support is being delivered through a variety of instruments</u>. The Catastrophe Containment and Relief Trust (CCRT) provides information on country, value and date of debt relief agreements. This CCRT is a one-time agreement to suspend debt payments for several months. New loans are being issued through the Rapid Credit Facility (RCF), Rapid Financing Instrument (RFI), Augmentation of Extended Credit Facility (ECF) and Augmentation of Extended Fund Facility (EFF).

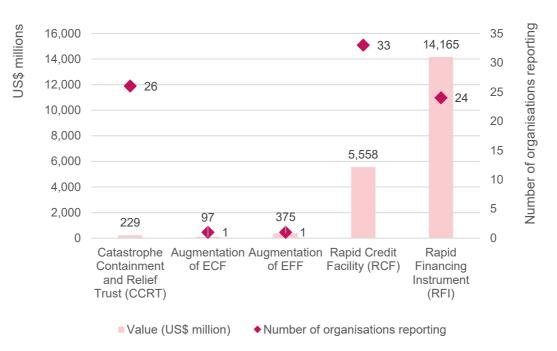


Figure 5: IMF funding totals for Covid-19 response

Source: Centre for Disaster Protection based on data downloaded from IMF website on 11 May 2020.

The World Bank has committed over US\$3 billion in new loans to support the Covid-19 response. They are recorded in <u>the Bank's main project database</u> and are also <u>published</u> <u>through IATI</u>. Details recorded include country, amount, purpose, date of board approval and source of financing (IDA grant/loan, IBRD loan).

Catastrophe Deferred Drawdown Options (Cat DDOs)⁵ have also been issued on existing loans to provide quick access to emergency funds.

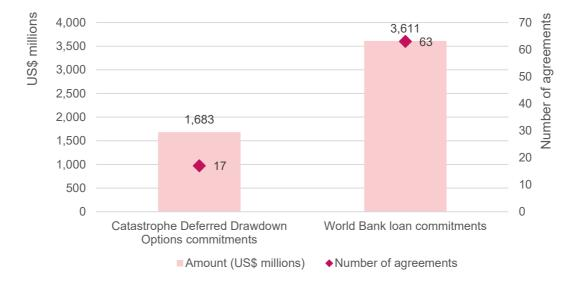


Figure 6: World Bank loan totals for Covid-19 response

Source: Centre for Disaster Protection, based on data downloaded from World Bank website on 11 May 2020.

Devex

<u>Devex</u>, a media platform for the global development community, has developed a <u>semi-public platform</u> collating data from media and other sources, and analysing "funding opportunities" in response to Covid-19. This database contains over US\$15 trillion worth of real or potential financing.

Donor Type	Contract	Funding activity	Grant	Open opportunity	Program	Tender
Bilateral	4	557,479	96	0	38	37
Government	26	11,742,779	355	25	374	0
Multilateral	51	3,286,921	137	76	40,488	1,992
NGO/CSO	8	572	22	24	0	0
Philanthropic	239	13,073	118	21	0	0
Private Sector	20	10,334	13	0	0	0
Total	349	15,611,158	741	146	40,900	2,029

Table 3: Devex Analysis of funding opportunities (US\$ million)

Source: Development Initiatives data downloaded from Devex website on 17 May 2020.

Notes: Devex defines the modalities within the database as follows: "**Contract** awards include information on projects that have been awarded to particular organizations, or organizations that may be shortlisted to be awarded the project in a given region. This information is often used by members to discover potential partners and competitors. **Funding activity** content offers early information on development funding opportunities and news related to major donors, foundations, private sector entities, media, and philanthropies. These are sourced from press releases, media outlets, donor country strategy reports, and more. **Grants** are nonprofit funding opportunities that provide financial assistance toward the achievement of specific project objectives. **Open opportunities** are grants with open-ended or cyclical deadlines. They can remain open for extended periods, usually until a grantee has been selected, or in cases of cyclical deadlines, they may be reopened after the deadline has elapsed if deemed necessary by the funding agency. The **program report** shares details around the project background, components, total budget and possible sectors of engagement. **Tenders** refer to opportunities that allow your organization to profit from the contract implementation. These involve the purchase of goods, works and construction services."

Our plans for further work on financing to Covid-19

Development Initiatives will continue to make the links between these and other platforms recording global flows. For starters, we will place pragmatic parameters on our work, and focus on cross-border flows from all sources into low- and middle-income countries. We will include responses that focus on: immediate operational needs to meet the health and wellbeing (in the broadest sense) of the population; mitigating the economic shocks caused by the pandemic; and short-to-medium-term strengthening of the resilience of public health and other vital service infrastructures. We will put these flows in context alongside other development and humanitarian financing.

Our analysis will seek to piece together and make sense of the humanitarian and wider development landscape, establishing the bigger picture of financial flows to the Covid-19 response. We will also undertake detailed analysis of specific flows to answer key questions around the targeting of the financing.

Our Africa office will look at how these global flows, together with domestic resources, are being deployed at the country level. Furthermore, we will explore both the epidemiological modelling and longer-term resilience data for low-income countries (correlating these projections with both the Sustainable Development Goals and other indicators) to gain a clearer understanding of key vulnerabilities to better inform our analysis and our recommendations for the targeting of such finance.

As we work through the duplications and gaps in available data we trust that a common framework for joining up data will emerge.

Notes

¹ Centre for the Mathematical Modelling of Infectious Diseases, Projections of Covid-19 epidemics in LMIC countries (accessed 30 April 2020). https://cmmid.github.io/topics/covid19/LMIC-projection-reports.html 2 As of 19 May 2020.

3 See http://d-portal.org/ctrack.html?aids=COVID-19#view=main (accessed 19 May 2020)

4 Particular care needs to be taken in tracking the flow of funds from bilaterals to the big multilateral agencies. 5 "A Development Policy Loan with a Catastrophe Deferred Drawdown Option (Cat DDO) is a contingent financing line that provides immediate liquidity to IBRD-eligible (including Blend) countries to address shocks related to natural disasters and/or health-related events. It serves as early financing while funds from other sources such as bilateral aid or reconstruction loans are being mobilised." Available at: http://pubdocs.worldbank.org/en/526461507314946994/product-note-cat-ddo-ibrd-2018.pdf

Development Initiatives (DI) is an international development organisation that focuses on putting data-driven decision-making at the heart of poverty eradication.

Our vision is a world without poverty that invests in human security and where everyone shares the benefits of opportunity and growth.

We provide rigorous information to support better decisions, influence policy outcomes, increase accountability and strengthen the use of data to eradicate poverty.

Content produced by Development Initiatives is licensed under a Creative Commons Attribution BY-NC-ND 4.0 International license, unless stated otherwise on an image or page. We encourage dissemination of our work provided a reference is included.

Contact Bill Anderson Information Architect bill.anderson@devinit.org

To find out more about our work visit: <u>www.devinit.org</u> Twitter: @devinitorg Email: <u>info@devinit.org</u>

Development Initiatives is the trading name of Development Initiatives Poverty Research Ltd, registered in England and Wales, Company No. 06368740. and DI International Ltd. registered in

UK OFFICE

Development Initiatives North Quay House Quay Side, Temple Back Bristol, BS1 6FL, UK

AFRICA OFFICE

Development Initiatives Shelter Afrique Building 4th Floor, Mamlaka Road Nairobi, Kenya PO Box 102802-00101

US OFFICE

Development Initiatives 1110 Vermont Ave NW, Suite 500, Washington DC 20005, US